

## Individual income tax return guide 2014

Please read page 5 to see if you need to file this return. Complete and send us your IR 3 return by 7 July 2014, unless you have an extension of time to file or a non-standard balance date.

The information in this guide is based on current tax laws at the time of printing.

Save time, do it online at www.ird.govt.nz/online

### www.ird.govt.nz

Go to our website for information, and to use our services and tools.

- myIR secure online services log in to file your EMS, IR 3 or GST return or registration; manage your student loan; view your account balances and transactions; view or update your personal or family details and income, request or confirm your PTS and send us secure mail.
- Demonstrations view online demonstrations of some of the tasks you can complete using your myIR secure online services ID and password.
- Get it done online complete and send us forms and returns, make payments, make an appointment to see us and give us feedback.
- Work it out use our calculators, worksheets and tools to help you manage your tax business like checking your tax code, or your filing and payment dates.
- Forms and guides download our guides and fill in forms online, or download them to fill in and post to us.

Some of our services now pre-fill your information, making it easier and faster to deal with us.

## How to get our forms and guides

You can view copies of all our forms and guides by going to **www.ird.govt.nz** and selecting "Forms and guides". You can also order copies by calling 0800 257 773.

## Nominating someone to act on your behalf

Normally, we can't discuss your Inland Revenue records with anyone except you. But, if you want someone else to have access to your information and act on your behalf, go to **www.ird.govt.nz** (keyword: nominate), or call us on 0800 227 774. Remember to have your IRD number with you when you call.

If you're a child support customer, you must give us written consent to release information from your child support records. A nominated person can discuss your child support with us, but can't authorise forms or act on your behalf. You'll still have overall responsibility for meeting your obligations, including filing returns and making payments by the due date. Please call our self-service line on 0800 221 221 for more information.

### How to contact us

See page 63 for a list of phone numbers.

## Contents

		Page
Do you r	5	
Children	6	
Extension of time		7
Are there	e any penalties?	7
Income year		7
Using this guide		8
Question	1	
Q1 to 5	Personal information	8
Q6	Business industry classification (BIC code)	9
Q8	Bank account number	9
Q9	Adjustments to your income	9
Q10	Non-residents and transitional residents	10
Your income		11
Q11	Family tax credit from Work and Income	11
Q11A	Income	11
	Worksheet for ACC earners' levy	13
Q12	Schedular payments	14
Q13	New Zealand interest	16
Q14	New Zealand dividends	18
Q15	Māori authority distributions	19
Q16	Estate or trust income	20
Q17	Overseas income	21
Q18	Partnership income	26
Q19	Look-through company (LTC) income	27
Q21	Shareholder-employee salary	28
Q22	Rents	29
Q23	Self-employed income	30
Q24	Other income	32
Q26	Expenses and deductions	34
Q28	Net losses brought forward	35
Your tax	credits	36
Q30	Independent earner tax credit (IETC)	36
Q31	Excess imputation credits brought forward	39

Calculating your tax		40
	Tax on taxable income	40
Q32	Tax calculation	42
	Excess imputation credits carried forward	43
	Student Ioan	43
Q33	Early payment discount	46
Q34	Refunds and/or transfers	48
	Transfers	48
Provisional tax		50
Q35	Provisional tax	50
	Initial provisional tax liability	50
	Payment options	51
Q36	Foreign rights disclosure	52
Q37	ls your return for a part-year?	53
Q38	Notice of assessment and declaration	53
Paying your tax		54
Your record of payment		55
ACC personal services rehabilitation payments		56
Accide	ent Compensation Act 2001	61
Servic	es you may need	63
Need to talk to us?		63
0800 self-service numbers		63
If you have a complaint about our service		64

## Do you need to file an IR 3 return?

If we've sent you an IR 3 return pack, you must complete the return and send it to us by 7 July 2014, unless you have an extension of time or a non-standard balance date. If you don't need to file a return but you'd like to talk to someone about your tax situation, you can call us.

If you received any other income apart from salary, wages, interest, dividends (see further information below), and/or taxable Māori authority distributions, you must file an IR 3 return. There are some exceptions. If you received personal service rehabilitation payments and are an ACC client or caregiver (who received payments from the client or ACC), please read page 56.

#### Note

If you had a workplace injury your employer may manage these payments instead of ACC. If you or your caregiver receives these payments, regardless of who makes them, you'll need to read the information on page 56.

Other income includes:

- self-employed income (see children's exempt income below)
- over \$200 of schedular payments
- income derived overseas
- over \$200 in total of:
  - interest derived overseas (if it's had tax deducted or not)
  - dividends of certain Australian resident listed companies and other overseas investments that are not treated as part of foreign investment funds (FIF) income—see page 22
  - income attributed to you from your portfolio investment entity (PIE) where the income had the 0% rate applied, or where you had tax calculated by your PIE at a rate lower than your correct prescribed investor rate (PIR) during the year. If you receive dividends from a PIE that is a listed company and doesn't use your PIR, you may choose whether to include the dividends in your return. Note the dividends will need to be included for Working for Families Tax Credits (WFFTC) purposes.
- FIF income
- rental income
- estate, trust or partnership income
- royalties
- cash jobs or payments "under the table"

- income from illegal enterprises
- income without PAYE deducted, such as shareholder-employee salary or a claim received under a taxable loss of earnings policy.

You'll also need to file an IR 3 if you:

- have losses to claim or brought forward from the previous year
- have excess imputation credits brought forward from the previous year
- left or arrived in New Zealand part-way through the year and required to receive a *Personal tax summary* (PTS) or file a return
- are filing a return for a deceased person to the date of death if there is a requirement to file a return for this income year
- were declared bankrupt and required to receive a *Personal tax summary* (PTS) or file a return
- changed your balance date part-way through the year.

## Children's exempt income

Read this information if for the tax year you:

- were 14 or under, or
- were 15, 16 or 17 and still attending school\*, or
- turned 18 on or after 1 January in the previous tax year and continued to attend school\*

\* including a school for people with disabilities, but excluding tertiary institutions.

The following income is required to have tax taken out before you receive it:

- salary or wages
- schedular payments
- interest
- dividends, and
- Māori authority distributions.

If you only receive these types of income you will not need to file an IR 3. However, if you are required to file an IR 3 return this income needs to be included.

If you receive income that has not had tax taken out before you receive it eg:

- worked as a self-employed person,
- worked around the home of a neighbour or family friend, and that work was not part of a business that they carry on, or
- beneficiary income from a trust, such as a testamentary trust (a trust set up from an estate of a deceased person), that is not listed above as requiring to have tax taken out

and your total income from these sources is less than \$2,340 for the tax year this income is exempt from tax and is not included in your return. You are not required to file a return just because you earn this type of income. If you earn \$2,340 or more, the exemption does not apply and you will need to file a return and pay tax on all the income not just the amount that exceeds the exemption.

If you have to file a return but we haven't sent you an IR 3, you must request and file it by 7 July 2014, unless you have an extension of time or a nonstandard balance date.

Please call 0800 257 773 to request an IR 3 return. Remember to have your IRD number with you.

#### Note

To help you work out if you need to file an IR 3, go to **www.ird.govt.nz** and complete the questionnaire "*Work out my income tax filing options*" or call us on 0800 377 774.

## **Extension of time**

If circumstances beyond your control will prevent you from sending in your return on time, call us on 0800 377 774 and we may grant you an extension. If you have a tax agent you may have until 31 March 2015 to file the return. Contact your agent for more information.

## Are there any penalties?

You may face penalties and prosecution if you:

- are required to put in a return but don't
- give false or misleading information (including not showing all your income)
- leave out details on purpose so the information is misleading
- file your return late.

### Income year

The information in this guide is based on the tax year from 1 April 2013 to 31 March 2014. If your income year is different you can still use this guide, but work out your income and expenses for your income year.

## Using this guide

Did you know you can also file your return online? Go to **www.ird.govt.nz** and select "Get it done online".

Before you start filling in the return make sure you have:

- your summary of earnings, if you received income from salary or wages, or schedular payments—see pages 11 and 14
- any interest or dividend statements
- any taxable Māori authority distribution statements
- any other income details, such as overseas, rental property, farming or business income
- your 2014 Working for Families Tax Credits (WfFTC) letter, if you applied for WfFTC from Inland Revenue.

The questions in this guide are in the same order as the questions on the return.

Don't use anyone else's preprinted return because it's precoded with their own IRD number.

## Questions 1 to 5 Personal information

This information helps us to contact you. Please make sure we have your details exactly right. If you've changed your name or address, please update the information in the spaces provided on the return.

#### **Postal address**

If you use your agent's postal address leave this panel blank. Your tax agent will let us know if they've changed their address.

If your address is a PO Box number, please show your box lobby if you have one. If you're unsure of your box lobby, please contact New Zealand Post.

#### Date of birth

We ask for this so we don't mix up people with the same name.

# Question 6 Business industry classification (BIC) code

We're required to supply the Accident Compensation Corporation (ACC) with a code for your business or trading activity, for levy classification and calculation.

If your BIC code isn't preprinted on the return or is different from the preprinted one, please enter the correct code.

To work out your main business or trading activity and its code, go to **www.businessdescription.co.nz** 

It's important that you choose the code which most accurately reflects your main business or trading activity. If you're unable to identify the correct code, call ACC on 0508 426 837 for more help.

#### Note

Please provide the **code only**. Don't provide a description. If you don't complete your BIC code, ACC will select one on your behalf. This may mean your ACC levy rate could be incorrect.

## Question 8 Bank account number

If your correct account number isn't preprinted, write your account number in Box 8. If your suffix has only two digits, enter them in the first two squares of the suffix box.

If there's no bank account shown at Question 8 we'll issue any refund by cheque.

### **Refund by cheque**

If a bank account number is shown but you want to receive any refund by cheque, you must tick Box 34L on your return.

## Question 9 Adjustments to your income

Adjustments to your income may affect your entitlement for Working for Families Tax Credits (WfFTC). For a full list of income types affected please see the *Adjust your income* (*AD 140*) factsheet or go to our website **www.ird.govt.nz** (keywords: WfFTC adjustments).

For more information about WfFTC, please go to **www.ird.govt.nz/wff-tax-credits/** 

#### What do I need to do to receive my entitlement?

If you haven't already registered for Wf FTC and you qualify, either go to our website **www.ird.govt.nz** (keywords: working for families) and register online, or complete a *Working for Families Tax Credits registration form (FS 1)* and return it to us.

When we've received the registration form we'll send you a letter with all your family details for you to check. Please correct and return it to us if the details are incorrect.

If you've already registered for Wf FTC and you need to file an IR 3, we'll send you a letter by the begining of May with all your family details on it. Please check this information and return the form with your IR 3 if the details are incorrect.

# Question 10 Non-residents and transitional residents

#### Non-residents

If you were away from New Zealand for a total of 325 days in any 12-month period and don't have an "enduring relationship" with New Zealand, you may be a non-resident. Read our guide *New Zealand tax residence (IR 292)* to find out your status. If you weren't present in New Zealand and are a nonresident for a full year, but you received income from New Zealand, you may need to complete an IR 3NR return instead.

#### **Transitional residents**

If you became a New Zealand tax resident during the year 1 April 2013 to 31 March 2014 and you've elected not to be treated as a transitional resident, you have to complete an IR 3 declaring your worldwide income from the date you became a New Zealand tax resident.

Transitional residents don't have to declare their foreign-sourced income except for foreign employment income and foreign services income.

If you were a non-resident for part of the year, complete Question 37 on your return.

If your return isn't for a full year, we'll calculate your tax and income-related tax credits and let you know the result—see **www.ird.govt.nz/ technical-tax/legislation/2006/2006-81/2006-81-exempt-transitionals/** for further information.

## Your income

If you received salary, wages or schedular payments, the information you need to complete Questions 11, 11A and 12 will be on your *Summary of earnings* (SOE), which we'll send you in late May 2014. We send this automatically if we send you an IR 3 return.

Your SOE contains the following information:

- all your employers throughout the year
- your total gross income with tax deducted and ACC earners' levy paid
- any family tax credit paid by Work and Income
- your tax credits for payroll donations you've made through payroll giving.

## Question 11 Family tax credit from Work and Income

If you received family tax credit from Work and Income, copy the amount from your SOE to Box 11. Don't include any Working for Families Tax Credits from Inland Revenue in Box 11.

## **Question 11A Income**

Did you receive any of these types of income with tax deducted between 1 April 2013 and 31 March 2014?

- salary or wages
- a student allowance
- any income-tested benefit—unemployment or sickness, transitional retirement, independent youth, domestic purposes, widow's, invalid's or emergency
- accident compensation payments related to earnings
- New Zealand Superannuation (NZ Super) either income-tested or non-income tested, or a veteran's pension
- other pensions, annuities or superannuation (read "Pensions" on page 14)
- shareholder-employee salary.

If you received this type of income with tax deducted, you need to copy the totals from your SOE to Question 11A.

#### What to show on your return

Copy the total amounts from your SOE to the corresponding boxes (11A, 11B, 11C, 11D and 11E) on your return.

#### Amending your income details

If any of the details on your SOE are incorrect (eg, wrong or missing employers), please make the changes and attach it to page 3 of your return.

Please transfer the amended totals from your SOE to the corresponding boxes on your return and use the worksheet on page 13 to calculate your total tax deducted (11E).

You only need to attach your SOE to page 3 of your return if you've made changes to it.

#### ACC earners' levy

All employees must pay an ACC earners' levy to cover the cost of non-work related injuries, based on their earnings. We collect this on behalf of the Accident Compensation Corporation (ACC). The maximum amount of earners' levy is \$1,973.51. The earners' levy is set at a rate of 1.70% (1.70 cents in the dollar).

If you need to amend your employment details on your SOE, you'll need to recalculate your earners' levy.

#### Using employer-provided information

If you received payslips or other earnings information from your employer, you can use this information to complete your return and don't have to wait for your SOE. You don't include schedular payments in this calculation.

You'll need to use your total PAYE deducted in your calculations. This is the amount of PAYE shown on your payslips before any tax credits for payroll donations are deducted.

If you made donations through payroll giving to an organisation that is not on Inland Revenue's approved donee organisations list, you won't be able to keep the tax credits you received and you won't have paid enough PAYE throughout the year. You'll have either received a letter telling you about these extinguished tax credits or they'll show on your summary of earnings. Put the total PAYE, less the amount of your extinguished tax credits, in Box 11A. If the amount of total PAYE deducted isn't clear from your payslips:

- contact your employer, or
- refer to your SOE for details, or
- refer to "Look at account information" in myIR, or
- call us on 0800 227 774.

You'll need to calculate your ACC earners' levy liability and deduct it from your total PAYE, using the worksheet below.

#### Worksheet for ACC earners' levy Copy your total taxable earnings from \$ salary and wages to Box 1. Copy the amount to Box 11B of your return. Copy your taxable earnings from \$ salary and wages that are not liable for earners' levy to Box 2. See page 14 for a list of income not liable. Copy this amount to Box 11C of your return. Subtract Box 2 from Box 1. Print the \$ 3 answer in Box 3. If the answer exceeds the maximum liable earnings of \$116,089, print \$116,089 in Box 3. This is your liable income for ACC earners' levy Multiply Box 3 by 0.017 (1.70%). \$ Print your answer in Box 4. This is your ACC earners' levy. Copy this amount to Box 11D of your return. Copy your total PAYE from salary and S wages to Box 5. Copy this amount to Box 11A of your return. Copy your total ACC earners' levy \$ from Box 4 (above) to Box 6. Subtract Box 6 from Box 5 and print S the answer in Box 7. This is your total tax deducted. Copy this amount to Box 11E of your return.

## The following income isn't liable for ACC earners' levy

- NZ Super
- income-tested benefits
- non-taxable allowances
- student allowances
- veteran's pension
- living alone payments
- redundancy payments
- retiring allowances
- jury and witness fees
- interest and dividends
- taxable Māori authority distributions

- income from a partnership earned by a non-working partner in that partnership
- pensions from superannuation schemes not registered with the Financial Markets Authority
- overseas pensions
- rents
- estate and trust income
- royalties
  - income attributed to you from a portfolio investment entity (PIE).

#### Pensions

Don't include the following pensions or annuities in your tax return:

- non-taxable pensions or annuities from either life insurance funds or superannuation schemes registered with the Financial Markets Authority (eg, Government Superannuation)
- pensions that are completely tax-free, such as war pensions (other than a veteran's pension).

Any overseas social security pension you receive is taxable. Include it at Question 17 (see the notes on page 21).

If you receive a United Kingdom national retirement pension and have joined the special banking option operated by Work and Income, include the income and tax deducted at Question 11A.

For more information about overseas pensions read page 25.

## **Question 12 Schedular payments**

Schedular payments are generally payments made to people who are not employees but are employed on a contract basis. All ACC personal service rehabilitation payments which are paid by ACC or your employer are classified as schedular payments. Different tax rates apply to schedular payments, depending on the work done. A full list is available in the PAYE tables (IR 340 and IR 341) and on the back of the *Tax code declaration (IR 330)*.

People who receive schedular payments will receive a *Summary of earnings* (SOE) detailing their schedular payments received and the tax deducted. If your SOE shows total schedular income over \$200, you must file an IR 3 return.

#### ACC personal service rehabilitation payments

If you are an ACC client or caregiver and received ACC personal service rehabilitation payments, please read the information on page 56 before you complete Question 12.

#### Question 12C Expenses related to schedular payments

Show any expenses you can claim against this income here. Don't include it with other expenses in Question 26.

#### Question 12D Net schedular payments

This is the total gross schedular payments shown at Box 12B, less any expenses being claimed at Box 12C.

#### What to show on your return

Copy the total tax deducted (Box 12A) and gross payments (Box 12B) from your SOE to the same box numbers of your return. Add up the expenses related to your schedular payments and print the total in Box 12C. Subtract Box 12C from Box 12B and print the result in Box 12D.

#### Note

If you're registered for GST, your gross schedular payment may include GST. Enter the GST-exclusive amount at Question 12B.

#### Shareholder-employee salary

If you received a shareholder-employee salary with no PAYE deducted, show the amount at Question 21.

#### ACC levies

You'll have to pay ACC levies on schedular payments. ACC will invoice you for these.

## **Question 13 New Zealand interest**

Did you receive any New Zealand interest between 1 April 2013 and 31 March 2014 from:

- banks
- Inland Revenue
- building and investment societies
- credit unions
- securities
- a partnership, look-through company, estate or trust
- Ioans you've made?

If so, show all the New Zealand interest you received at Question 13B. If the interest is from a partnership, look-through company, estate or trust please tick Box 13C.

If you were charged commission on any of your interest, claim this at Question 26. Read the note about expenses on page 34.

#### Interest on broken term deposits

If you've broken a term deposit during the year, you may have "negative interest" to account for. This is interest you've repaid on the term deposit. It may reduce the amount of interest you need to declare on your tax return.

If you broke the term deposit in full, use the worksheet below to deduct the negative interest from the gross interest amount shown on your *Deduction certificate for RWT on interest (IR 15)* or equivalent statement. In all other cases, the negative interest is deductible in a later tax return when the term deposit matures.

#### Worksheet

Copy your gross interest from your IR 15 to Box 1.

Print any negative interest you've paid in Box 2.

Subtract Box 2 from Box 1 and print the answer in Box 3. Include this in the amount shown at Box 13B.



#### RWT

During the year, RWT will have been deducted from some or all of your interest and you can claim a credit for this.

The interest payer will usually send you an IR 15 or similar statement which shows the gross interest paid and the amount of RWT deducted.

Add up the amounts from each statement or certificate and print the totals in Boxes 13A and 13B.

Don't send us your statements or IR 15s, but keep them in case we need to see them later.

#### Interest of \$50 or less

If the interest you received for the year is \$50 or less, you may not receive a certificate or statement, but you still need to show the gross interest and RWT. Get the details from your bank statements.

#### Interest on joint accounts

If you hold a joint account, you must show your share of the interest in your tax return.

#### Interest from overseas

If you received interest from overseas, convert your overseas interest and tax credits to New Zealand dollars and show it at Question 17. Please read the notes about overseas income on page 21.

#### Farm vendor mortgage or finance bonds

If you received interest from a farm vendor mortgage or farm vendor finance bonds approved by the Rural Banking and Finance Corporation of New Zealand, only half of the interest is taxable. Show the RWT deducted and the taxable amount of interest in Boxes 13A and 13B.

#### Income from financial arrangements

If you are a party to a financial arrangement, such as government stock, local authority stock, mortgage bonds, futures or deferred property settlements, you may have to calculate the income or expenditure from the financial arrangement using a spreading method, rather than on a cash basis. To determine whether a spreading method must be used, see "Financial arrangements" on page 33.

If the financial arrangement matures, is sold, remitted or transferred, a "wash-up" calculation, known as a base price adjustment, must be made. Any RWT will have to be deducted on a cash basis. Show the RWT deducted and any income from the financial arrangement in Boxes 13A and 13B.

#### Interest paid by Inland Revenue

If we pay you interest because you overpaid your tax, include the gross interest in Box 13B in the income year you received the interest.

#### Interest paid by a person

If you paid us interest because you underpaid your tax, include it as a deduction in the return at Question 26 for the income year the interest is paid.

## Question 14 New Zealand dividends

Dividends are a part of a company's profits that it passes on to its shareholders. Unit trusts are treated as companies for income tax purposes and unit trust distributions are treated as dividends.

Complete Question 14 if you received any New Zealand dividends between 1 April 2013 and 31 March 2014, including dividends from your local electricity or gas company (but don't include a dividend that's a distribution of the trust's capital and is tax-free). The company or unit trust that paid you the dividend will send you a dividend statement.

Include dividends earned by a partnership or estate, or distributed by a trust.

If you were charged commission on any of your dividends, claim this at Question 26. Read the notes about expenses on page 34.

If you receive dividends from a portfolio investment entity (PIE) that is a listed company and doesn't use your prescribed investor rate, you can decide whether or not to include the dividends in your return.

### Credits attached to dividends

A New Zealand company or unit trust may attach several types of credits to dividends.

"Imputation credits" are credits for part of the tax the company has already paid on its profits so the dividends aren't taxed twice.

"Payment for a foreign dividend" are credits for tax the company paid on dividends it received from overseas.

RWT is deducted from your dividend to bring the total credits withheld up to 33% of the gross dividend. If the dividend is from a listed PIE, it should not have RWT deducted.

#### What to show on your return

Your dividend statements show the amount:

- you received (net dividend)
- of any imputation credit
- of any RWT totals or payment for foreign dividends.

Add all these amounts together to work out your gross dividend.

Add up all the imputation credits, RWT or payment for a foreign dividend and gross dividend totals and transfer them to the relevant boxes at Question 14.

If the dividends are from a partnership, look-through company, estate or trust, please tick Box 14C.

Don't send us your dividend statements, but keep them in case we ask for them later.

#### Shares received

If you received shares from a taxable bonus issue, non-cash dividend or employee share plan, include them as income at Question 14.

If a company gave you shares, don't include the value of the free shares in your return, unless you received them from your employer. Any benefit derived from free or discounted shares received from an employer may be taxable income.

#### Dividends from overseas

Please read the notes about overseas income on page 21.

## Question 15 Māori authority distributions

Complete Question 15 if you received taxable Māori authority distributions between 1 April 2013 and 31 March 2014. The Māori authority that paid you the distribution will send you a Māori authority distribution statement.

#### Credits attached to distributions

The Māori authority may attach a credit to the distribution it makes to members. This credit will be classified as a "Māori authority credit" and includes tax the Māori authority has already paid on its profits.

#### What to show on your return

Your Māori authority distribution statement shows the amount of:

- the distribution made to you, including which portion is taxable and which portion isn't
- the Māori authority credit.

Transfer these amounts, not including any non-taxable distribution, to the relevant boxes at Question 15.

For more information read our Māori authorities (IR 487) guide.

### Question 16 Estate or trust income

If you received estate or trust income that relates to the year 1 April 2013 to 31 March 2014, show it at Question 16.

There are three types of estates or trusts:

- complying
- foreign
- non-complying.

Complying trusts are trusts that have been taxed in New Zealand on all their income since the day they started.

Allocations of beneficiary income which the minor beneficiary rule applies to are taxed as trustee income. This means the trust is subject to tax on this income at 33 cents in the dollar, and it's included in the trustee tax calculation in the trust's IR 6 return.

These distributions shouldn't be included in the minor's individual tax return.

All other trusts are non-complying or foreign. Read our guide *Trusts' and* estates' income tax rules (IR 288) for more details.

#### What to show on your return

Add up the tax paid by the trustee/s and print the total in Box 16A. Print your share of the estate or complying trust income in Box 16B.

But, if your estate or trust income includes:

- interest with RWT deducted, show this at Question 13 and tick 13C.
- dividends with imputation credits attached, show this at Question 14 and tick 14C.
- overseas income and overseas tax paid, show this at Question 17
- taxable Māori authority distributions, show this at Question 15.

#### Income from foreign and non-complying trusts

If you're a beneficiary of a foreign or non-complying trust please complete a *Schedule of beneficiary's estate or trust income (IR 307)* form.

#### Taxable distributions from non-complying trusts

Copy the amount of taxable distributions from the non-complying trust to Box 16C, and attach the IR 307 to the top of page 3 of your return.

We separate taxable distributions from non-complying trusts because they're taxed at a different rate. If you have this type of income, your tax calculation at Question 32 may not be correct. We'll do this calculation for you and send you a notice of assessment.

## Question 17 Overseas income

If you received income from, or while you were overseas, between 1 April 2013 and 31 March 2014, show it at Box 17B in New Zealand dollars. This includes payments of portable NZ Super or portable veteran's pensions paid to New Zealand residents travelling overseas. Transitional residents must include any foreign employment or service income at Box 17B.

You can convert all overseas income and tax credits to New Zealand dollars by:

- using the rates tables on our website (keywords: overseas currencies)
- using the mid-month rates from our leaflet Conversion of overseas income to New Zealand currency (IR 270)
- contacting the overseas section of a trading bank and asking for the exchange rate for the day you received your overseas income.

#### Note

Dividends received from overseas companies that are treated as FIFs (except companies covered by the exclusions listed under foreign rights at Question 36) are not taxable separately. Generally, you would use the default FIF income calculation method (the fair dividend rate), which doesn't tax dividends separately.

The foreign tax deducted from the dividend may be claimed as a credit against the tax payable on the calculated FIF income for that company.

#### Foreign investment fund (FIF) income

If, at any time during the 2014 income year you held rights such as shares, units or an entitlement to benefit in any foreign company, unit trust, superannuation scheme or life insurance policy, you may be required to calculate FIF income or loss. Generally, you'll use the fair dividend rate or comparative value method to calculate FIF income.

The main exclusions from an interest in an FIF are:

- investments in certain Australian resident companies listed on approved indices on the Australian stock exchange, that maintain franking accounts (a list of these companies is available on our website (keyword: IR871)
- interest in certain Australian unit trusts
  - limited exemptions for interests in certain venture capital interests that move offshore (for 10 income years from the income year in which the company migrates from New Zealand)
- a 10% or greater interest in a controlled foreign company (CFC).

There's also an exemption from the FIF rules where the total cost of all the investment for FIF purposes is below NZ\$50,000.

#### What to show on your return

After you've converted the amounts to New Zealand dollars, add up the available amounts of overseas tax paid and print the total in Box 17A. Add up the gross amounts of overseas income (before tax was deducted) and print the total in Box 17B.

Staple proof of any overseas tax paid to the top of page 3 of your return.

If a branch equivalent tax account (BETA) was maintained, complete a *Branch* equivalent tax account return (IR 308) and attach it to your IR 3 return.

#### Tax paid overseas

If you paid tax overseas on any foreign income derived, you may be able to claim it as a credit against your New Zealand tax payable. The amount of credit you receive is the lesser of the actual amount of tax paid on the overseas income or the amount of tax you would pay in New Zealand on the foreign income.

To claim an overseas tax credit you must supply proof of the tax deducted, eg, an overseas tax deduction certificate. If you need one, you'll have to request it from the overseas government agency concerned. Staple a copy of the certificate to the top of page 3 of your return.

Also, if you receive a dividend that isn't taxed separately under the FIF rules, you can offset most overseas tax credit paid on the dividend against your tax payable.

For more information about foreign tax credits read A guide to foreign investment funds and the fair dividend rate (IR 461) pages 25 to 29.

#### Claiming overseas tax paid on overseas dividends FIF income

You can claim the tax paid up to the amount of New Zealand income tax payable on the FIF income associated with the attributing interest that has paid the dividend. If you used the fair dividend rate (FDR) method you can use the overseas tax paid to reduce the tax payable on the FDR income associated with that attributing interest. Please note that Australian franking credits and tax on dividends from the United Kingdom cannot be claimed as overseas tax paid.

#### Where there is no FIF income or an FIF loss

Tax paid overseas can only be used to cover your liability for income tax payable on your FIF income. If there is no New Zealand income tax payable on your FIF investment, no claim can be made for the overseas tax paid on any dividends received from that FIF.

You cannot get a refund of overseas tax paid, or reduce tax payable on any other income.

For more information read A guide to foreign investment funds and the fair dividend rate (IR 461).

#### Unused overseas tax credits

Generally, these are forfeited (lost).

## Carrying forward any excess or unused overseas tax credits?

You can't carry forward unused overseas credits where you have used the FDR, comparative value (CV), deemed rate of return or cost methods to calculate FIF income or loss.

## New Zealand tax credits (imputation or RWT) deducted from overseas dividends

You can claim New Zealand tax credits on overseas dividends as follows:

- If the credits are RWT, they are used to offset tax payable with any excess refundable.
- If they're imputation credits, they are used to reduce tax payable with any excess carried forward to the next year.

The full amount of these New Zealand tax credits can be entered in the return even where the FIF income is reduced to zero or there is an FIF loss.

These credits will only be attached to Australian company or unit trust dividends.

If you've shown a tax credit and there is no income in the associated panel, you'll need to include a note in your return setting out the details.

#### Temporary tax exemption from foreign income

If you're currently claiming the four-year temporary tax (transitional resident) exemption for certain types of foreign-sourced income, you don't need to declare this income in Box 17B, unless it's foreign employment or services income. When your tax exemption expires, you must include all your worldwide income when you file your income tax return.

Go to **www.ird.govt.nz** for further information about the temporary tax exemption qualifying criteria and types of exempt foreign-sourced income.

#### Australian dividends from non-FIF companies

If you received Australian dividends, your dividend statements may show all or some of the following:

- the franked/unfranked amount
- Australian withholding tax
- imputed credit or franking credits
- New Zealand imputation credits.

Add up the amounts of Australian withholding tax deducted and print the total in Box 17A. Dividends paid by Australian companies may have a New Zealand imputation credit.

To calculate the gross dividend, add together the franked and unfranked amounts, along with the New Zealand imputation credits and print the total in Box 17B. Don't include any Australian imputed or franking credits. Claim New Zealand imputation credits in Box 14.

#### **Overseas pensions**

If you received an overseas social security pension, convert the amount into New Zealand dollars. Print the total in Box 17B.

You may also have received other types of overseas pensions, such as foreign private annuities or foreign investment funds. For more information, please read the note about foreign rights disclosure on page 52. Under most of the tax treaties New Zealand has with other jurisdictions, you cannot claim a tax credit for tax deducted overseas on pensions. If you paid tax on the pension overseas, generally you need to claim a refund or tax credit from the overseas tax authority, not from Inland Revenue in New Zealand.

For more information, please read our guides Overseas pensions and annuity schemes (IR 257) and Overseas social security pensions (IR 258).

#### Foreign superannuation withdrawals or transfers

If you've received a lump sum from a foreign superannuation scheme or have transferred your foreign superannuation scheme, convet the amount to New Zealand dollars and calculate the taxable income relating to that amount. Include this income in Box 17B, and tick Box 17C.

A Superannuation scheme is a savings plan to accumulate funds for retirement, and is also known as a pension scheme. A foreign superannuation scheme is one that is created outside of New Zealand and does not include a scheme set up under another country's social security scheme.

Go to **www.ird.govt.nz** for further information about Foreign superannuation schemes and pensions.

#### Specific dividends

If you received dividends that are treated as interest or that are from an overseas company through an agent or trustee, who has deducted RWT in New Zealand, show the tax credits and overseas income in Boxes 17A and 17B. Show New Zealand RWT deducted in Box 14A.

Staple a copy of the dividend statement to the top of page 3 of your return.

#### Note

If you've shown a tax credit and there is no income in the associated panel, you'll need to include a note in your return setting out the details.

#### Investments in portfolio investment entities (PIEs)

Certain PIEs attribute the net income/loss and tax credits they derive across their investors. Individual investors generally **don't** include the attributed income or loss in their tax return. You can only claim a loss when it has the zero rate applied. In all other cases you cannot claim a loss from your PIE.

Each year, the PIE is required to provide an investor statement, setting out the details of the income/loss and the tax it has paid on the income it has attributed to you.

Where your PIE has calculated the tax using a prescribed investor rate lower than your correct rate or you have exited a PIE that doesn't calculate tax when an investor exits, you may need to include the income in your return to pay the tax.

Where you're required to include attributed PIE income in your return, show the income and tax paid/credit where the rate lower than your correct rate has been applied. Include any tax credits shown on your PIE's investor statement where you've exited from a PIE that zero-rates exiting investors. You can show the net income or loss (after adjusting for the investor level fees) in Question 17B and the general tax credits shown at 17A. Where any specified tax credits (eg, RWT) are shown, include these in the appropriate question on the return.

If you're claiming Working for Families Tax Credits you now have to declare PIE income on an *Adjust your income (IR 215)* form, except if the PIE is a superannuation fund or a retirement savings scheme (eg, KiwiSaver).

### **Question 18 Partnership income**

Show your share of income from the partnership's trade or business from 1 April 2013 to 31 March 2014 in Box 18B, unless it includes:

- interest and any RWT—show this at Question 13 and tick 13C
- dividends and any credits—show this at Question 14 and tick 14C
- overseas income and overseas tax paid—show this at Question 17
- rental income—show this at Question 22
- other income and, if your share of this income:
  - is received in recognition of your capital investment in the partnership and you didn't take any active part in the day-to-day operation or management of the business (eg, you were a sleeping partner), or
  - is generated from other investment activity (eg, sale of shares), show this at Question 24.

Partnership income earned as a result of "active" involvement is liable for ACC levies, which will be invoiced by ACC.

#### Losses from limited partnerships

If you're claiming a loss from a limited partnership and you need help working out the amount you can claim, go to **www.ird.govt.nz** 

#### Expenses

You may be able to claim expenses against your share of the partnership income that wasn't claimed in the partnership's IR 7 return, eg, interest on capital borrowed to purchase a share in the partnership. Claim these expenses at Question 26.

# Question 19 Look-through company (LTC) income

If you received any tax credits and/or income from an LTC write the details at Question 19.

#### Note

The LTC will normally supply information about non-allowable deductions and any other information required to complete your return.

Deductions (expenses) against LTC income are limited if the owner (shareholder) doesn't have sufficient owner's basis (equity) in the company.

If you had any non-allowable deductions brought forward from last year, you may be able to claim some or all, of the brought forward amount this year. Print the amount claimable in Box 19D.

Don't include:

- interest and RWT—include these at Question 13 and tick 13C
- any imputation credits, dividend RWT and gross dividends
  - include these at Question 14 and tick 14C
- Māori authority distributions and credits—include these at Question 15
- any overseas income—include this at Question 17, along with qualifying tax credits attached
- rental income—show this at Question 22.

#### What to show on your return

Add up all other tax credits received from the LTC and print the total in Box 19A. Add up all LTC income not already included elsewhere and print in Box 19B. Add up all non-allowable deductions this year and print in Box 19C. Add all prior year non-allowable deductions claimed this year and print in Box 19D.

If you have an amount in Box 19C, add this to Box 19B and put the total in Box 19E.

If you have an amount in Box 19D, subtract this from Box 19B and put the total in Box 19E.

If you don't have any amounts in Box 19C or Box 19D, copy the amount from Box 19B to 19E.

You can find more information about LTCs in our *Look-through companies* (*IR* 879) guide.

## Question 21 Shareholder-employee salary

If, as a shareholder-employee, you received a salary between 1 April 2013 and 31 March 2014 with PAYE deducted, include the amount in Box 11A.

If, as a shareholder-employee, your shareholder-employee's salary or director's fees had no PAYE deducted, include the amount in Box 21. If you would normally receive a shareholder-employee salary (even if you didn't receive one this year), please tick 21A.

If you are not a shareholder employee and you received director fees with no tax deducted, show the income at Question 23 Self-employed income.

The company that paid your salary or fees will be able to tell you exactly how much to show in your return.

#### **Question 21B**

In-work tax credit (IWTC) is for families who normally work a minimum number of hours each week, as follows:

- a two-parent family where one or both parents between them normally work 30 hours or more a week
- a single parent normally working 20 hours or more a week.

The eligibility criteria for IWTC have changed from 1 April 2011 to include the hours worked without pay by major shareholders<sup>1</sup> in their close companies<sup>2</sup>. To qualify, the company must derive gross income.

If you are already registered for WfFTC, and now meet the requirements for IWTC you'll need to tick box 21B of your IR 3.

If you are not registered for WfFTC but you think you qualify, please complete a *Working for Families Tax Credits registration form (FS 1)*.

For more information go to **www.ird.govt.nz** (keywords: in-work tax credit).

#### ACC earners' levy

Shareholder-employee remuneration or director's fees without PAYE deducted are liable for ACC earners' levy. The company should deduct earners' levy from your remuneration or director's fees when declared. ACC will invoice the company for this.

## **Question 22 Rents**

Show income you received from rents between 1 April 2013 and 31 March 2014 at Question 22.

Prepare a summary of the details for each rental property. You can use either:

- the Rental income (IR 3R) form, which asks for all the information we need, or
- your own summary.

If you need an IR 3R form, you can print a copy off our website

#### www.ird.govt.nz

If you prepare your own summary, please refer to the IR 3R form or our guide *Rental income (IR 264)* to see what to include.

#### What to show in your return

Add up the net rents (total rents after expenses) and print the total in Box 22. Attach the IR 3R, or your summary, to the top of page 3 of your return.

Keep your receipts with your records in case we ask to see them later.

- 1 You are a major shareholder if you either own, control or have rights to acquire at least 10% of shares or voting rights in a close company, or have by other means at least 10% control of a close company.
- 2 A company where there are five or fewer shareholders whose total voting interests in the company are greater than 50%.

## **Question 23 Self-employed income**

If you received self-employed income between 1 April 2013 and 31 March 2014, show it at Question 23.

#### Schedular payment income

Don't show any schedular payment income at Question 23. This income is declared at Question 12. If you're an ACC client or caregiver and received ACC personal service rehabilitation payments, please read the information on page 56 before you complete Question 12.

You can claim expenses and deductions against many schedular payments at Question 12C—see page 15.

#### Attribution rules

The attribution rule may apply where an individual provides services to an associated person (company, trust, partnership).

In particular, it can apply where the associated person sells those services on, principally to a third party.

To find out how to apply this rule, please read *Tax Information Bulletin (TIB)* Vol 12, No 12 (December 2000) and Vol 13, No 11 (November 2001).

#### Prepare a summary of details

You can use any of the following:

- your financial records
- the Farming income (IR 3F) form for agricultural businesses
- the Business income (IR 3B) form for other businesses
- the Financial statement summary (IR 10) form.

Staple one of the above forms to page 3 of your return and print your profit (net income) in Box 23.

The *Financial statement summary (IR 10)* is a short form of the financial statements of a business. Use an IR 10 and speed up processing of the return. We don't need a set of accounts if you use the IR 10. You still need to complete a set of financial accounts and keep them in case we ask for them later. For help with filling out the IR 10, please see out IR 10 guide. That is available from our website at **www.ird.govt.nz** 

Keep your receipts with your records in case we ask to see them too.

#### Providing childcare services in a home

Based on the Education (Home-Based Care) Order 1992 and/or the Licensing Criteria for Home-Based Education and Care Services 2008, Inland Revenue's *Determination DET 09/02: Standard-Cost Household Service for Childcare Providers* sets out the types of expenditure generally incurred (standard cost) by individuals providing childcare services in their home.

But, if you're a childcare provider who's registered for GST, this determination doesn't apply to you.

Individuals providing childcare services in their homes may use the standard costs (set out in the determination) or their actual costs and income for calculating their tax. If your childcare activities began part-way through the year, calculate your tax from that date using either the standard costs or actual costs.

See our Tax Information Bulletin (TIB) Vol 17, No 4 (May 2005) for details.

Show your childcare income at Question 23 if:

- the determination applies to you, and your childcare taxable income is greater than nil, after standard costs have been deducted or,
- you keep full records of your childcare income and actual expenses, and you make a taxable profit or loss after expenses have been deducted.

If you need help deciding whether you need to declare childcare income using standard costs, please call us.

#### Note

You can't offset any loss calculated using standard costs (see the determination) against other income in any income year.

## Childcare services not under the Education (Home-Based Care) Order 1992

These childcare providers can't use the determination. They must keep full records of actual income and expenses and are liable for tax on their total income after actual expenses are deducted for childcare services provided.

At Question 23 show any childcare taxable income or loss after expenses have been deducted.

#### ACC levies

Income from self-employment is liable for ACC levies which ACC will invoice you for.

### **Question 24 Other income**

If you received any other income between 1 April 2013 and 31 March 2014, show it at Question 24. This may include:

- the sale of land and/or buildings
- the sale of non-FIF shares or other property
- financial arrangements
- cash jobs, payments made "under the table", tips, bartering or income from an illegal enterprise
- any share of partnership income as a result of capital investment.

If you're not sure if your income is taxable, please call us.

#### Income from the sale of land and/or buildings

The profits are taxable if you bought a property for the purpose of reselling it or are in the business of buying and selling land and/or buildings.

The profits may be taxable if you:

- are a builder and improved a property before selling it
- developed or subdivided land and sold sections
- had a change of zoning on your property and sold it within ten years of buying it.

Show the total profit in Box 24. Put the details of your income and expenses from these sales in a note and staple it to the top of page 3 of your return.

#### Income from the sale of non-FIF shares or other property

The profits are taxable if you bought:

- and sold shares or other property as a business
- shares or other property for the purpose of resale
- shares or property to make a profit.

This doesn't apply to shares that are FIFs. Print the total profit in Box 24. Staple the details of your income and expenses from these sales to the top of page 3 of your return.

#### Sale or disposal of assets

If you sold or disposed of a depreciated asset for more than its adjusted tax value, call us or read our guides *Depreciation (IR 260), General depreciation rates (IR 265)* or *Historic depreciation rates (IR 267)*.

# Losses from the sale of land, buildings, shares or other property

If you made a loss and can show that if you'd made a profit, it would have been taxable, you may be able to claim the loss as a deduction.

Show the total in Box 24. Staple the details of your income and expenses from these sales to the top of page 3 of your return.

#### **Financial arrangements**

If you're a party to a financial arrangement, you must account for income from those arrangements on an accrual basis. Financial arrangements include government stock, futures contracts and deferred property settlements, excluding short-term agreements for sale and purchase of property.

A cash-basis person doesn't need to use the accrual method to calculate income. You qualify as a cash-basis person if:

- on every day in the income year the absolute value of all financial arrangements added together is \$1,000,000 or less, or
- the absolute value of your income and expenditure in the income year under all financial arrangements is \$100,000 or less, and
- the deferral of income or acceleration of expenditure using the cash method rather than the accrual method is \$40,000 or less.

If you held the financial arrangement prior to 20 May 1999 the amounts above may be reduced to \$600,000, \$70,000 and \$20,000 respectively.

Please note the "absolute value" is the value of an amount whether it's positive or negative.

#### Sale or maturity of financial arrangements

Whether or not the exemption from the spreading method applies, you must do a "wash-up" calculation in certain circumstances. For example:

- a financial arrangement matures, is sold, remitted or transferred
- there is an absolute assignment of the financial arrangement
- a party to a financial arrangement is released from making all remaining payments under the Insolvency Act 1967, the Companies Act 1993 or the laws of a country or territory other than New Zealand
- you cease to be a resident of New Zealand
- the calculation ensures that the total gains or losses from the financial arrangement are brought to account. This applies in every case you don't have to be in the business of buying or selling financial arrangements, or have bought them for the purpose of resale, as you would with shares.

When calculating the income or expenditure on sale, use our Sale or disposal of financial arrangements (IR 3K) form.

## Income from cash jobs, tips, "under the table" payments, bartering or an illegal enterprise

If you received any other type of income that didn't have tax deducted from it, show it in Box 24.

Staple the details of your income and any expenses to the top of page 3 of your return.

#### Share of partnership income as a result of capital investment

If your share of partnership income is received in recognition of your capital investment in the partnership and you didn't take any active part in the day-to-day operation or management of the business (ie, you were a sleeping partner), show your share of partnership income in Box 24.

## **Question 26 Expenses and deductions**

If you paid any of these expenses, between 1 April 2013 and 31 March 2014, you can claim them in Box 26.

- a fee to someone for completing your tax return
- commission on interest or dividend income (but not bank fees —they're a private expense)
- additional expenses incurred in earning partnership income, eg, interest on capital borrowed to purchase a share in the partnership
- interest on money you borrowed to buy shares or to invest—as long as the investment will produce some taxable income
- premiums on loss of earnings insurance (income protection), provided the benefit from the insurance policy is taxable
- interest paid to Inland Revenue for late payment of tax, only if the interest is not already included as a deduction in your accounts.

#### ACC personal service rehabilitation payments

If you're an ACC client and received ACC personal service rehabilitation payments and have retained some of these, you may claim the payments you've made to your caregiver as a deduction at Question 12C. Read the information on page 56 before you complete Question 12C.

#### Schedular income expenses

If you incurred expenses while earning income that's had tax from schedular payments deducted, you claim these at Question 12C, not here.

#### Other expenses

For other expenses, staple the details to the top of page 3 of your return. Include your name and IRD number.

You can't claim expenses against income from:

- salary and/or wages
- election day services
- casual agricultural work
- commissions, if you're also paid a salary or retainer from the same employer.

You can still claim expenses for having your tax return completed for you and loss of earnings insurance premiums from these income sources.

#### Note

If you're GST-registered you must deduct any GST included in any gross schedular payment income—see page 14. GST-registered people claim the GST portion of their expenses in their GST return, not the IR 3.

#### ACC levies

ACC will take into account all expenses shown in Box 26 when calculating any ACC levies due.

## Question 28 Net losses brought forward Where to find your net loss to bring forward

You can find the amount of net loss you have to bring forward on the loss carried forward letter we sent you after your 2013 return acknowledgement or notice of assessment.

#### What to show on your return

Add up all net losses to be brought forward to 2014 and print the total in Box 28A. Print the amount you can claim this year in Box 28B.

## Your tax credits

Tax credits can reduce the tax you have to pay on your income.

#### Other tax credits

Donation tax credits are claimed separately on a *Tax credit claim form* (*IR 526*). If you claimed this tax credit last year, we'll have sent you a claim form in May.

There is no longer a tax credit for children or tax credit for income under \$9880. The last year to claim these tax credits was 2012.

# Question 30 Independent earner tax credit (IETC)

You can calculate your IETC:

- on our website at "Work it out"
- by using the worksheets provided in this section
- by calling our self-service line—see page 63.

#### IETC

The IETC is a tax credit for individuals whose annual net income\* is between \$24,000 and \$48,000. Your annual net income is shown at Box 27 "Income after expenses" in your return.

If you're eligible for IETC, but earn over \$44,000, your annual entitlement to IETC decreases by 13 cents for every dollar earned above \$44,000.

For the period 1 April 2013 to 31 March 2014, you'll be entitled to IETC for any months:

- you were a New Zealand tax resident
- you or your partner weren't entitled to Working for Families Tax Credits (or received an overseas equivalent)

and you didn't receive:

- an income-tested benefit
- NZ Super
- a veteran's pension
- a foreign pension or benefit, or
- an overseas equivalent of any of the above.
- \* Net income means your total income from all sources, less any allowable deductions or current year losses (not including any losses brought forward).

You're a tax resident if you lived in New Zealand for more than 183 days in the last twelve months, or have an enduring relationship with New Zealand. For more information, read our guide *New Zealand tax residence (IR 292)*.

To work out the months you're entitled to this tax credit, use the total number of whole months the criteria on page 36 applied to.

#### If you didn't meet the above criteria for even one day of any month you won't be entitled to IETC at all for that month, so don't include it in your calculation.

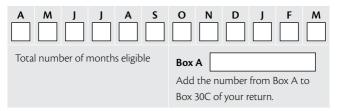
## Calculating your IETC

Enter the start and end dates when you had any overseas income that excludes you from being eligible for IETC at Box 30B on your return.

If the overseas income continued past the end of the year enter the end date for the income as 31/03/2014.

If you have more than one date range for the overseas excluded income, attach a note telling us of the date ranges. You'll also need to include any dates you weren't a New Zealand tax resident.

Tick the boxes below for each month (between 1 April 2013 and 31 March 2014) you were entitled to the IETC for the full month.



Use this worksheet if your income is between \$24,000 and \$44,000			
Number of months eligible	IETC		
for IETC			
1	43.33		
2	86.66		
3	130.00		
4	173.33		
5	216.66		
6	260.00		
7	303.33		
8	346.66		
9	390.00		
10	433.33		
11	476.66		
12	520.00		
In Box B enter the IETC that corresponds with the eligible	Box B \$		

corresponds with the eligible months at Box A.

This is your IETC. Copy it to Box 30 of your return.

Use this worksheet if your income is	betv	veen \$44,000 and \$48,000
Number of months eligible for IETC (from Box A on page 37)	Α	
Enter your income from Box 27, of your return, in Box B	В	\$ ·
In Box C, enter the amount in Box B less \$44,000	с	\$ ·
Multiply Box C by 0.13 and enter the amount in Box D	D	\$ ·
Subtract Box D from \$520 and put the amount in Box E	E	\$
Multiply Box E by Box A and put the amount in Box F	F	\$
Divide Box F by 12 and enter the amount in Box G	G	\$
		This is your IETC. Copy it to Box 30 of your return.

# Question 31 Excess imputation credits brought forward

If you had unused imputation credits in your 2013 tax return, they are not refundable and must be brought forward and claimed against this year's tax payable.

# Where to find your excess imputation credits to bring forward

You can find the amount on:

- the loss/excess imputation credits carried forward letter we sent you after your 2013 year return acknowledgement or notice of assessment, or
- page 1 of your personal tax summary for 2013 (if you received one).

If you have excess imputation credits to bring forward but didn't receive confirmation of the amount, please call us.

#### What to show on your return

Print the amount of excess imputation credits to be brought forward to 2014 in Box 31 of your return. Also print this amount in Box 8 of your tax calculation on page 42 in this guide.

# Calculating your tax

## Tax on taxable income

You can calculate your tax:

- on our website at "Work it out"
- by using the worksheets on the following pages
- by calling us on our 0800 self-service line-see page 63.

If your taxable income is:	Calculate your tax on taxable income on:
\$0.00 to \$14,000	below
\$14,001 to \$48,000	below
\$48,001 to \$70,000	page 41
\$70,001 or more	page 41

Use this worksheet if your taxable income is from \$0 to \$14,000. Your tax rate is 10.5 cents in the dollar.

Copy your taxable income from Box 29 of your return to Box 1.

Multiply Box 1 by 0.105 (10.5 cents in the dollar). Print your answer in Box 2.

This is the tax on your taxable income. Copy it to Box 2 on page 42 in this guide.

Use this worksheet if your taxable income is from \$14,001 to \$48,000. Your tax is \$1,470 plus 17.5 cents for each dollar in this tax bracket.

Copy your taxable income from Box 29 of your return to Box 1.

1 \$		00
2 \$	14,000	00

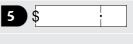


Subtract Box 2 from Box 1. Print the answer in Box 3.



Multiply Box 3 by 0.175 (17.5 cents in the dollar). Print the answer in Box 5.

Add Box 4 and Box 5. Print the answer in Box 6. This is the tax on your taxable income. Copy it to Box 2 on page 42 in this guide.

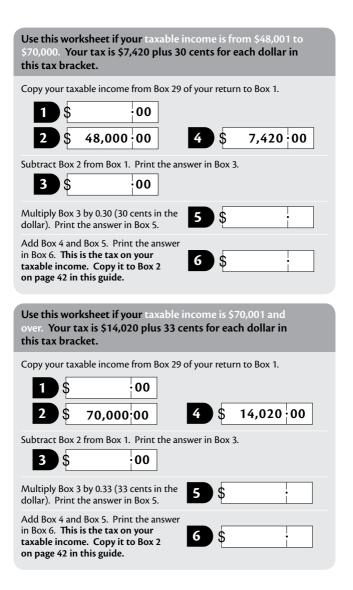




\$

00





# Question 32 Tax calculation

# Use this worksheet to work out the amount of tax to pay or amount to be refunded.

pay or amount to be refunded.		
Copy your <b>taxable income</b> from Box 29 of your return to Box 1. If the amount is a loss, print "0.00".	1	\$ 00
Work out the <b>tax on taxable income</b> from pages 40 and 41 in the guide. Print your answer in Box 2. <b>Copy this amount to Box 32 of your</b> <b>tax return.</b>	2	\$ <u>·</u>
Copy your <b>tax credit</b> from Box 30 of your return to Box 3.	3	\$ ·
Subtract Box 3 from Box 2. Print your answer in Box 4. If Box 3 is larger than Box 2 print "0.00". Copy your <b>overseas tax paid,</b> if any, from Box 17A of your return to Box 5.	4 5	\$ · · · · · · · · · · · · · · · · · · ·
Subtract Box 5 from Box 4. Print your answer in Box 6. If Box 5 is larger than Box 4 print "0.00", then read <b>Tax paid overseas</b> on page 22 in this guide.	6	\$
Copy your <b>imputation credits,</b> if any, from Box 14 of your return to Box 7.	7	\$ <u>·</u>
Copy your <b>excess imputation credits brought</b> <b>forward</b> from Box 31 of your return to Box 8.	8	\$ <u>.</u>
Add up your <b>total imputation credits</b> from Boxes 7 and 8, and print the total in Box 9.	9	\$
Subtract Box 9 from Box 6. Print the answer in Box 10. If Box 9 is larger than Box 6 print "0.00", then read <b>excess imputation credits carried</b> <b>forward</b> on page 43.	10	\$ <u>·</u>
Copy your <b>tax credit subtotal</b> from Box 20A of your return to Box 11.	11	\$ ·
Subtract Box 11 from Box 10. Print your answer in Box 12.	12	\$ ·
If Box 11 is larger than Box 10, the result is a credit If Box 10 is larger than Box 11, the result is a debit.		(Tick one) Credit
Box 12 is your residual income tax. Copy this amount to Box 32A of your tax return		Debit
Print any 2014 provisional tax paid in Box 13.	13	\$:
If Box 12 is a credit, add Box 13. Print the answer in Box 14. This is your refund.	14	\$ ·
If Box 12 is a debit, subtract Box 13 from Box 12. Print your answer in Box 14. This is your tax to pay. (If Box 13 is larger than Box 12 the difference is your refund.)	(Tick one	) Refund Tax to pay

Please copy the answer in Box 14 above to Box 32B of your tax return.

# Excess imputation credits carried forward

Imputation credits are treated differently from RWT. If you received dividends from a New Zealand company that gave you imputation credits or an Australian company that gave you New Zealand imputation credits, you may have excess imputation credits to carry forward. This will only happen if your total imputation credits (including any excess imputation credits brought forward from 2013) are greater than your total tax payable.

Use the worksheet below to work out the excess imputation credits that must be carried forward to your 2015 tax return. We'll send you a letter confirming the amount.

\$

\$

3)\$

#### Worksheet

Copy your total imputation credits from Box 9 of your tax calculation on page 42 in this guide to Box 1.

Copy your total tax payable from Box 6 of your tax calculation on page 42 in this guide to Box 2.

Subtract Box 2 from Box 1. Print your answer in Box 3. This is your excess imputation credits amount to carry forward to 2015.

# Student loan

We'll work out how much of your student loan you need to repay, based on your income. If you have an end-of-year repayment obligation we'll send you a notice showing how much is due. If you want to calculate the amount yourself, either use the worksheet provided here or go to "Work it out" on our website. The worksheet is for your information only and will give you an indication of your student loan end-of-year repayment obligation.

#### Interest-free student loan

If you've lived in New Zealand for six months (183 days) or more, your student loan is interest-free. Interest will be charged and then written off on a daily basis.

Even if you haven't been in New Zealand for six months, you may qualify for an interest-free student loan if you meet the criteria for an exemption.

Go to our website **www.ird.govt.nz** for more details.

There have been a number of changes to the way we calculate your end- ofyear repayment obligation.

Repayment deductions from salary or wages are generally considered your final obligation on that income and don't form part of your end-of-year repayment obligation.

Income from casual agricultural work and election day work doesn't have student loan deductions. This income is excluded as salary and wage income and becomes part of adjusted net income.

If you have a loss from an investment or business activity, any income or deductions are excluded in calculating your adjusted net income. If you have separate business or investment activities which are normally carried out in association with each other, you can offset a loss from one business or investment activity against other like income. For example, Rory has an overall loss from his landscaping business of \$7,500. He has also made a profit from his lawnmowing service of \$50,000. The activities are carried out in association with each other, so Rory can claim the \$7,500 loss against the \$50,000 profit.

#### Note

If you have unrelated losses in any of the keypoints, you'll need to advise us of the different amounts by calling 0800 377 774.

You'll only have an end-of-year repayment obligation if you:

- have adjusted net income of \$1,500 or more with a total income (including salary or wages) of \$20,584 (annual repayment threshold plus \$1,500) or more.
- had an interim assessment for the year.

#### Note

Adjusted net income is your annual gross income, excluding salary or wages and less annual total deductions you may claim. If you have a loss from an investment or business activity, neither the income or the deductions from that activity are included in calculating your adjusted net income. If you have separate business or investment activities which are normally carried out in association with each other, a loss from one business or investment activity can be offset against other like income.

Annual total deductions are the expenses and deductions you can claim for the tax year.

# Use this worksheet to calculate your 2014 repayment.

Annual repayment threshold.

Copy any gross salary or wage income (excluding casual agricultural or election day income) from Box 11B of your return to Box 2

If Box 2 is more than Box 1 print \$0.00 in Box 3, otherwise subtract Box 2 from Box 1 and print the result in Box 3.

This is your unused repayment threshold you can use against your other income.

3

6

\$

\$

Enter your income after expenses from Box 27 of your return (excluding any losses), less any salary and wage income from Box 2 in Box 4.

Subtract Box 3 from Box 4. If the result is less than \$1,500.00 print \$0.00 in Box 5.

Otherwise, print the result in Box 5 (this is your total liable income).

Multiply the amount in Box 5 by 0.12 (12%).

This is your end-of-year payment obli

Print any 2014 voluntary repayments made to Inland Revenue in Box 6A.

Print any 2014 interim payments mad to Inland Revenue in Box 6B.

Add Boxes 6A and 6B together and pri the result in Box 7.

Subtract Box 7 from Box 6 and print vour answer in Box 8.


If Box 7 is less than Box 6, the difference is your end-of-year loan repayment.

If Box 7 is larger than Box 6, the differen is your end-of-year overpayment.

gation for the 2014 tax year.			
	6A \$		
le	6B \$		
nt	7 \$ .		
	8 5		
e Ice	(Tick one) Loan repayment Overpayment		













# Question 33 Early payment discount

An early payment discount is available for people who:

- are new in business
- haven't begun to pay provisional tax
- made payments within the corresponding income year up to their balance date, eg, a standard balance date taxpayer, who has made a payment or payments on or before 31 March 2014 as income tax for the period 1 April 2013 to 31 March 2014.

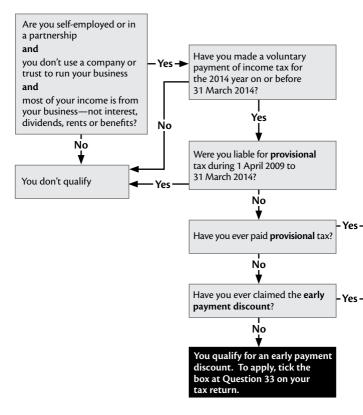
The discount is calculated at the rate of 6.7% of either:

- the amount paid during the year, or
- 105% of your end-of-year residual income tax liability,

whichever is the lesser, and is credited against your end-of-year tax bill.

To check if you qualify, work through the flowchart below.

#### Do you qualify for an early payment discount?

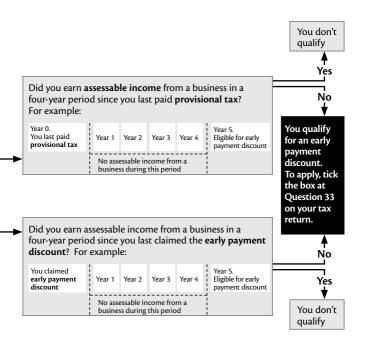


## Terms we use

**Provisional tax** – tax paid in instalments during the year, based on what you **expect** your income to be, or **what it was** last year.

Assessable income – income that is not exempt income or excluded income (eg, a government grant to a business). Assessable income includes undeclared business income you may have earned (eg, cash jobs).

Year – in the diagram below "year" means the standard tax year from 1 April to 31 March, unless you have an approved different end-of-year balance date.



# Question 34 Refunds and/or transfers

If you're entitled to a refund, you can:

- transfer all or part of it to your student loan
- transfer all or part of it to cover someone else's income tax or student loan. We'll direct credit any balance to your bank account or send you a cheque
- transfer all or part of it to your 2015 provisional tax
- have it direct credited to a bank or other deposit account, eg, a building society account
- receive a cheque in the mail.

If you've made payments towards your 2015 provisional tax and, after completing this return, find you have less or no provisional tax to pay, we can include the overpayment in the amount we refund or transfer. Print the overpaid amount in Box 34A.

#### Direct credit

See page 9 for more information on how to have your refund direct credited to your bank account.

## Refunds of less than \$5

If your refund is less than \$5 we will carry it forward to your next tax assessment. We will offset it against any amount you may owe us or add it to any refund. If you don't want it carried forward please call us.

## Box 34L - refund by cheque

If a bank account number is shown at Question 8 but you want to receive any refund by cheque, you must tick Box 34L.

# Transfers

If you'd like your refund transferred to another account or to arrears being paid off through an instalment arrangement, you'll need to tell us the date you'd like your excess tax transferred (the "transfer date").

The date you can choose depends on what tax has been overpaid and whose account you want the credit transferred to.

For more information on the rules for working out the date the transfer is available, please refer to the tables on our website **www.ird.govt.nz** (keyword: credit transfers)

#### Requesting transfers on your return

You can ask us to transfer a refund to another account by filling out the boxes on page 5 of your return. If you ask for a transfer on your return, we'll transfer your refund at one of the following dates:

Transfer to your own account or an account of someone associated to you, the later of:

- the day after your balance date (or 1 April if your balance date is before 31 March), or
- the due date in the destination account.

Transfer to an account of someone not associated to you:

the day after your return was filed.

If you don't tell us the date you'd like your credit transferred, we'll transfer it at a date we think gives you the greatest advantage. If you'd like the credit transferred at a different date, you can contact us and ask for the transfer date to be changed (including if we've transferred your credit to cover a debt).

#### Associated taxpayers

The following are associated taxpayers for the purposes of transferring overpaid tax:

- a company you're a shareholder-employee in
- a partner in the same partnership
- a relative (eg, child, parent)
- spouse or partner
- a trustee of a family trust you're a beneficiary of.

# Transfers requiring a separate note attached to the return

Situations such as requesting a transfer at a future date, transfer to arrears being paid off by an instalment arrangement and transfers at a different date will require you to attach a separate note to your return advising the following specific details.

- The amount you want transferred.
- The account you want it transferred to, eg, name, IRD number, tax type and period end date (and if it's another person, whether they're associated).
- The date you'd like the credit transferred.
- If it is to be transferred to debt covered by an instalment arrangement.

Special rules apply if the return period has had tax pooling funds transferred in.

# **Provisional tax**

# **Question 35 Provisional tax**

Provisional tax is generally payable because you earned income during the year that either:

- wasn't taxed, or
- was taxed at the wrong rate.

It's usually payable in three instalments during the year (28 August 2014, 15 January 2015, 7 May 2015), unless:

- you have a non-standard balance date, or
- you pay GST on a six-monthly basis, or
- you use the GST ratio method to calculate provisional tax.

If your 2014 residual income tax (RIT) (Box 32A of your return) is more than \$2,500, you'll become a provisional tax payer and will be liable to pay 2015 provisional tax.

For more information read our guides *Provisional tax* (IR 289) or *Penalites* and interest (IR 240).

# Initial provisional tax liability

Special rules apply when interest may be charged for an initial provisional tax liability.

You will have an initial provisional tax liability if:

- you begin to derive income from a taxable activity during the tax year, and
- your RIT in any of the four preceding tax years didn't exceed \$2,500, and
- your RIT for the current year is \$50,000 or more.

If this applies to you, please read our guide Provisional tax (IR 289).

The date you cease employment determines when interest will be charged from.

You are not liable to pay provisional tax in the year you have an initial provisional tax liability. You may make voluntary payments to reduce your interest liability.

#### Interest rules if you have an initial provisional tax liability

Special rules apply to when interest may be charged for an initial provisional tax liability. If this applies to you, please read our guide *Provisional tax (IR 289)*.

## **Payment options**

You have three options for paying provisional tax—the standard option "S", the estimation option "E" or the ratio option "R".

#### Standard option

Under this option, your 2015 provisional tax is your 2014 RIT (if it is more than \$2,500) plus 5%.

#### Note

If you think your income for 2015 will be more than your 2014 income, you can make voluntary payments over and above the amount you have to pay under the standard option.

Use this worksheet to calculate your 2015 provisional tax using the standard option "S"			
Copy your RIT from Box 32A of your return to Box 1.	1 \$	•	
Multiply Box 1 by 0.05 (5%). Print your answer in Box 2.	2 \$	•	
Add Box 1 and Box 2. Print your answer in Box 3.	3 \$	·00	

Box 3 is your 2015 provisional tax.

**Copy this amount to Box 35B of your return and print "S" in Box 35A.** Divide the amount in Box 3 by 3 to get the amount you must pay for each instalment. Record this on page 55.

If you're filing your return after 28 August, your instalment amounts may be different.

#### **Estimation option**

Anyone can estimate provisional tax. If you expect your 2015 RIT to be lower than your 2014 RIT, estimating will keep you from paying more than you have to.

If you choose to estimate, your estimate must be fair and reasonable at the time you make it and at each instalment date.

You can be charged a penalty and/or interest if you don't take reasonable care when you estimate your provisional tax.

# Use this worksheet to calculate your 2015 provisional tax using the estimation option "E"

Print your estimated 2015 taxable income in Box 1.

Work out the tax on the amount in Box 1. Print your answer in Box 2.

Print your estimated 2015 credits, such as tax credits, PAYE deducted, in Box 3.

Subtract Box 3 from Box 2. Print your answer in Box 4. Box 4 is your 2015 provisional tax. 

 1
 \$

 2
 \$

 3
 \$

 4
 \$

Copy this amount to Box 35B of your return and print "E" in Box 35A.

Divide the amount in Box 4 by 3 to get the amount you must pay for each instalment. Record this on page 55.

#### **Ratio option**

If you're GST-registered you may qualify to use the ratio option to calculate your provisional tax.

You must apply to use the ratio option, before the beginning of the income year you want to use it in.

If you've already elected to use the ratio option and want to continue using it, enter R at Box 35A.

Read our guide *Provisional tax* (IR 289) for more information about the ratio option.

# **Question 36 Foreign rights disclosure**

If you calculated controlled foreign company (CFC) or foreign investment fund (FIF) income at Question 17, you may be required to complete an additional disclosure form for that investment. The types of foreign investment that may not require an additional disclosure are investments in countries New Zealand has a double tax agreement with as at 31 March 2014 and have used the comparative value or fair dividend rate method.

Full details of the disclosure requirements are available in the May issue of our *Tax Information Bulletin (TIB)* each year.

If you need help making a disclosure please call 0800 377 774.

#### What to show in your return

At Question 17 of your return include:

- any income and tax credits from a CFC or FIF
- any claim for BETA credits.

See page 21 to find out how to convert your overseas income and tax credits to New Zealand dollars.

For further information about CFCs and FIFs, go to **www.ird.govt.nz** 

# Question 37 Is your return for a part-year?

Read the situations listed in Question 37. If any apply to you, tick the "Yes" option and then tick the situation that applies and fill in the start and end dates of the return period.

If you were a tax resident for the full year, but only worked part of the year, please tick the "No" option.

If you ticked "Yes", this means that your return isn't for a full year. We'll calculate your tax and income-related tax credits and let you know what they are.

# Question 38 Notice of assessment and declaration

You must read the declaration and sign the return as being true and correct.

#### Self-assessment by taxpayers

Taxpayers have to assess their own liability as part of their return filing obligations. This applies to the 2002–03 and later income years. We may amend your assessment if a correction is required.

If you dispute our assessment please read our factsheet *If you disagree with an assessment (IR 778).* The four-month period for you to issue a notice of proposed adjustment (NOPA) to your self-assessment will start on the date Inland Revenue receives your return.

# Paying your tax

If you have tax to pay, you must pay it by 7 February 2015. If you have an agent and a standard or late balance date you may have until 7 April 2015 to pay. If you think this may apply to you, please contact your agent for more information. You can pay earlier if you want to.

#### How to make payments

Go to **www.ird.govt.nz** and select "Make a payment" to pay online or find out about these other payment options:

- making electronic payments
- using a credit or debit card
- posting a cheque
- using the drop box in Inland Revenue offices.

Or you can call us on 0800 227 771.

## Paying online by credit or debit card

You can also make all your online payments by credit or debit card. Our bank, Westpac New Zealand, charges a 1.42% convenience fee on each transaction. You won't have to pay this fee if you're making overseas payments for a student loan or non-custodial child support.

#### Arrangements

If you're unable to pay your tax by the due date, please call us. We'll look at your payment options, which may include an instalment arrangement, depending on your circumstances. Arrangements can be agreed on before or after the due date for payment. There are greater reductions in the penalties charged if the arrangement is made before the due date.

#### For more help

See our booklet Penalties and interest (IR 240).

#### Late payment

We may charge you interest if you don't make your tax payment by the due date. We'll also charge you a late payment penalty if you miss a payment.

If your tax remains unpaid we'll charge an initial 1% late payment penalty on the day after the due date. We'll charge a further 4% penalty if there is still an amount of unpaid tax (including penalties) seven days after the due date.

A further 1% incremental penalty will be charged in every month the amount owing remains unpaid after the due date, unless you enter into an arrangement. Interest and late payment penalties are not charged on outstanding amounts of \$100 or less.

# Your record of payment

When you've worked out how much you have to pay, write the amounts on the schedule below. Keep it as a record so you don't miss a payment.

The dates on the schedule apply to a person with a 31 March balance date. If your balance date is different or you are registered for GST on a six-monthly filing frequency or if you have a tax agent, your payment dates may be different too. If you aren't sure, check with your tax agent or call us.

#### **Payment schedule**

These due dates may very if you have a non-standard balance date or are registered for GST on a six-monthly filing frequency or if you have a tax agent.

Amount		Date payable
2014 income year		
Tax to pay (Box 32B	of your return)	7 February 2015
\$	•	
2015 income year		
Total provisional tax	k (Box 35B of your retu	ırn)
\$	•	
First instalment (on	e-third)	
\$	•	28 August 2014
Second instalment (	(one-third)	
\$	•	15 January 2015
Third instalment (or	ne-third)	
\$	•	7 May 2015

#### Adjusting an income tax return already filed

If you want to amend or adjust an income tax return that's already been filed, please send us a *Notice of proposed adjustment (IR 770)* (NOPA) through the disputes resolution process. Don't send us another return.

# ACC personal services rehabilitation payments

If you've had a workplace injury your employer may manage these payments rather than ACC. If you or your caregiver receive these payments, regardless of whether ACC or your employer makes them, you'll need to read this information before you complete your return.

Any ACC personal service rehabilitation payments paid by ACC or your employer direct to the client or caregiver, are schedular payments and will have tax deducted before the payments are made.

Depending on their circumstances, ACC clients or carers receiving ACC personal service rehabilitation payments may not be required to file an IR 3.

## Do I need to file?

# Are you a caregiver receiving payments from ACC, or a caregiver paid by a client?

If you earn over \$14,000 from all sources of income, you're required to file an IR 3.

If you earn less than \$14,000, you're not required to file an IR 3 because enough tax will have been deducted during the year from these payments. However, you may have another reason to file an IR 3—see page 5 for more information.

If you're not required to file an IR 3 please call us on 0800 377 774 and we'll update our records.

# Are you a client who received these payments from ACC and then passed on those payments to your caregiver?

Because you've received these personal service rehabilitation payments from ACC to pass on to your caregiver, we've sent you an IR 3.

You're not required to file an IR 3 if:

- you have no other income
- you're not liable for child support
- you don't have a student loan and income over the threshold
- your family is not entitled to Working for Families Tax Credits
- you have no other reason to file—see page 5.

Please note the above rules apply whether or not you've passed these payments on to your caregiver.

If you're not required to file, please call us on 0800 377 774 and we'll update our records.

If you're a client or caregiver who is required to file, please read the information on the following pages before you complete Questions 12 and 26.

#### **Question 12 Schedular payments**

#### If you're a caregiver paid directly by ACC

Use the income from schedular payments information on your *Summary of earning* (SOE) to help you complete your IR 3. If you haven't received an SOE, call us on 0800 377 774 and we'll send you a copy. If you haven't given ACC your IRD number, please include any payments that aren't on your SOE in your IR 3.

Enter the amount of tax deducted in Box 12A. Enter the total gross payments in Box 12B.

#### If you're a caregiver paid by the ACC client

Using the records you've kept on the amount of personal service rehabilitation payments you received throughout the year, work out the gross payments to show in your return.

#### Calculating your gross payments



If any of your payments had the 25.5% no-notification tax rate applied, you will need to complete the following worksheet.



\$

#### Total gross payments amount for the year

Worksheet 3. Calculating your total gross payment

Add Boxes 2 and 4 together and print the answer in Box 5.

This is the gross payment received for the year. Copy it to Box 12B of your return.

#### Note

If you're registered for GST, your gross schedular payment may include GST. Enter the GST-exclusive amount at Question 12B.

#### Calculating your tax deducted

Worksheet 4. Calculating your available tax credit		
Add Boxes 1 and 3 together and print the answer in Box 6.	6 \$	•
Subtract Box 6 from Box 5 and print the answer in Box 7.	7 \$	•

This is your total tax deducted. Copy it into Box 12A of your return.

#### Note

If you received any other income that didn't have tax deducted from it, print it in Box 24 of your return. Staple the details of your income to the top of page 3 of your return.

#### If you're an ACC client

If you've kept all payments and haven't paid any of the money received from ACC to your caregiver(s), use the amounts from schedular payments information on your SOE.

Enter the tax on schedular payments in Box 12A and enter the total gross payments in Box 12B.

If you haven't received your SOE, call us on 0800 377 774 and we'll send you a copy.

If you haven't provided ACC with your IRD number, please include any payments that aren't on your SOE in your IR 3.

If you've passed on all the income to your caregiver(s) you don't need to include these from your SOE at Question 12. This is because these payments, when they're all passed to your caregiver(s) throughout the year, are considered exempt income to you.

You won't need to put any amount in Boxes 12A or 12B. Please attach a copy of the payments you made to your caregiver(s) with your IR 3.

If you've kept some of the income, you'll include the total gross payments from your SOE at Box 12B but claim any of these payments you've passed on to your caregiver(s) as a deduction at Question 12C. Read *Question 12C Expenses related to schedular payments* below.

If you haven't given ACC your IRD number, please include any payments that aren't on your SOE in your IR 3.

Please use worksheet 4 "Calculating your available tax credit" on page 58 to determine your tax deductions. This total will be added at Question 12A. You'll also need to complete worksheets 1 to 3 on pages 57 and 58 before you can calculate your available tax credit.

#### Question 12C Expenses related to schedular payments

#### If you've kept some of the income

To help determine your allowable deduction, you'll first need to determine your caregiver's gross payments. Complete worksheets 1 to 3 and include the amount from Box 5 at Box 12C of your IR 3 return.

Please attach a copy of the payments you made to your caregiver(s) with your IR 3.

#### Calculating your deduction

 Worksheet 1. Calculating the gross payments you have passed to your caregiver that had 10.5% deducted

 Print in Box 1 the total amount you paid to your caregiver that had 10.5% tax deducted.

 Divide Box 1 by 0.895.

Print the answer in Box 2. This is the gross payment you made to your caregiver. If any of your payments had the 25.5% no-notification tax rate applied you'll need to complete the following worksheet.

Worksheet 2. Calculating the gross payments you have passed to your caregiver that had 25.5% tax deducted

Print in Box 3 the total amount you paid to your caregiver that had 25.5% deducted.

Divide Box 3 by 0.745.

Print the answer in Box 4. This is the gross payment you made to your caregiver.

#### Your allowable deduction

Worksheet 3. Calculating your allowable deduction
---

Add Boxes 2 and 4 together and print the answer in Box 5.

# This is the allowable deduction. Include this amount in Box 12C of your return.

Please attach a copy of the payments you made to your caregiver(s) with your IR 3.

Please use worksheet 1 below to calculate the tax deducted, which you'll need to include at Question 12A.

#### Calculating your tax deducted

Worksheet 1. Calculating your a	vailable tax credit	
Copy the amount from Box 5 on worksheet 3 in Box 1.	1 \$	•
Add Boxes 1 and 3 on pages 59 and 60. Print the answer in Box 2.	2 \$	•
Subtract Box 2 from Box 1 on this worksheet and print the answer in Box 3. This is your caregiver's available tax credits.	3 \$	•
Copy your total tax deducted amount from your SOE to Box 4.	4 \$	·
Subtract Box 3 from Box 4. Print the answer in Box 5.	5 \$	•
This is the total tax deducted available to you. Copy it into Box 12A of		

your return.

#### More information

If you have any questions about your tax please go to our website **www.ird.govt.nz** 



S

3

5 \$

# Accident Compensation Act 2001 (ACC)

Under the Accident Compensation Act 2001, Inland Revenue is required to provide earnings information from your IR 3 return to the Accident Compensation Corporation (ACC). ACC will begin invoicing self-employed levies from August 2014. ACC gets the information from IR 3 returns as follows:

- Question 11A Gross earnings with PAYE deducted and earnings not liable for ACC earners' levy
- Question 12 Schedular payments
- Question 17 Overseas income
- Question 18 Share of partnership income ("active" income) from the partnership's trade or business
- Question 19 Look-through company (LTC) active income
- Question 21 Shareholder-employee salary with no tax deducted
- Question 23 Self-employed income
- Question 24 Other income
- Question 26 Expenses.

#### Shareholder-employees

#### Other income

In addition to your shareholder's remuneration, you may also have received other income liable for ACC levies, such as self-employed income. ACC will take your shareholder-employee remuneration into account if invoicing for additional levies.

#### Maximum earnings from multiple companies

The maximum amount of ACC earners' levy deductions is \$1,973.51. You may be due for a refund from ACC if your shareholder-employee remuneration is from two or more companies and the combined total is over \$116,089. Please call ACC on 0508 426 837 to find out more about the refund process.

#### **Mixed income**

Mixed income earners are those who have a combination of employee (including shareholder-employee remuneration without PAYE deducted) and self-employed earnings. If you're in this situation you have to pay ACC levies on both sources of income, up to the maximum. ACC will invoice you for the amount you'll have to pay.

#### **Current year losses**

If you were in full-time employment and have recorded a loss, or your earnings are below the minimum earnings threshold, you're still liable for ACC levies. These will be calculated at the minimum level.

#### IR 56 taxpayers

If you're a private domestic worker, you've already paid ACC earners' levy on your IR 56 income as part of your PAYE.

ACC will invoice you as an employer for other levies payable on your IR 56 income. If you also receive other income liable for ACC levies, we'll pass this information to ACC to invoice levies on this income. ACC will make allowance for levies paid as an employer.

## **Further information**

If you have any queries about ACC or levies payable, go to **www.acc.co.nz/productslevies** or contact the ACC Business Service Centre:

 Phone
 0508 426 837

 Fax
 0800 222 003

 Email
 business@acc.co.nz

# Services you may need

## Need to talk to us?

You can call us on these numbers:

General tax, tax credits and refunds	0800 227 774
Employer enquiries	0800 377 772
General business tax	0800 377 774
Overdue returns and payments	0800 377 771

We're here to take your call between 8 am and 8 pm Monday to Friday and Saturday between 9 am and 1 pm (excluding child support calls). If you have an IRD number, remember to have it with you when you call.

For more information go to www.ird.govt.nz/contact-us/

# 0800 self-service numbers

This service is available seven days a week (any time, except between 5 am and 6 am) for a range of self-service options. Remember to have your IRD number with you when you call.

For access to individuals' personal information, such as account balances, you'll need to be enrolled for voice ID or have a personal identification number (PIN). You can enrol for voice ID by calling 0800 257 843 and reset an existing PIN by calling 0800 257 777.

Order publications and taxpacks	0800 257 773
Request a summary of earnings	0800 257 778
Request a personal tax summary	0800 257 444
Confirm a personal tax summary	0800 257 771
All other services	0800 257 777

When you call our self-service numbers, we'll ask you to say why you're calling. Our speech recognition system will then direct you to a self-service line where you can get the information you want. If you need to talk to us, your call will go direct to an advisor who has the specific information to help you.

# If you have a complaint about our service

We're committed to providing you with a quality service. If there's a problem, we'd like to know about it and have the chance to fix it. You can call the staff member you've been dealing with or, if you're not satisfied, ask to speak with their team leader/manager. If your complaint is still unresolved you can contact our Complaints Management Service. For more information go to **www.ird.govt.nz** (keyword: complaints) or call us on 0800 274 138 between 8 am and 5 pm weekdays.

If you disagree with how we've assessed your tax, you may need to follow a formal disputes process. For more information, read our factsheet, *If you disagree with an assessment (IR 778)*.

# Privacy

Meeting your tax obligations means giving us accurate information so we can assess your liabilities or your entitlements under the Acts we administer.

For full details of our privacy policy go to www.ird.govt.nz (keyword: privacy).

# Customer service quality monitoring

As part of our commitment to providing you with a quality service, we may record phone calls to and from our contact centres. Find out more about this policy or how to access your recorded information at **www.ird.govt.nz** (keywords: call recording).

New Zealand Government